

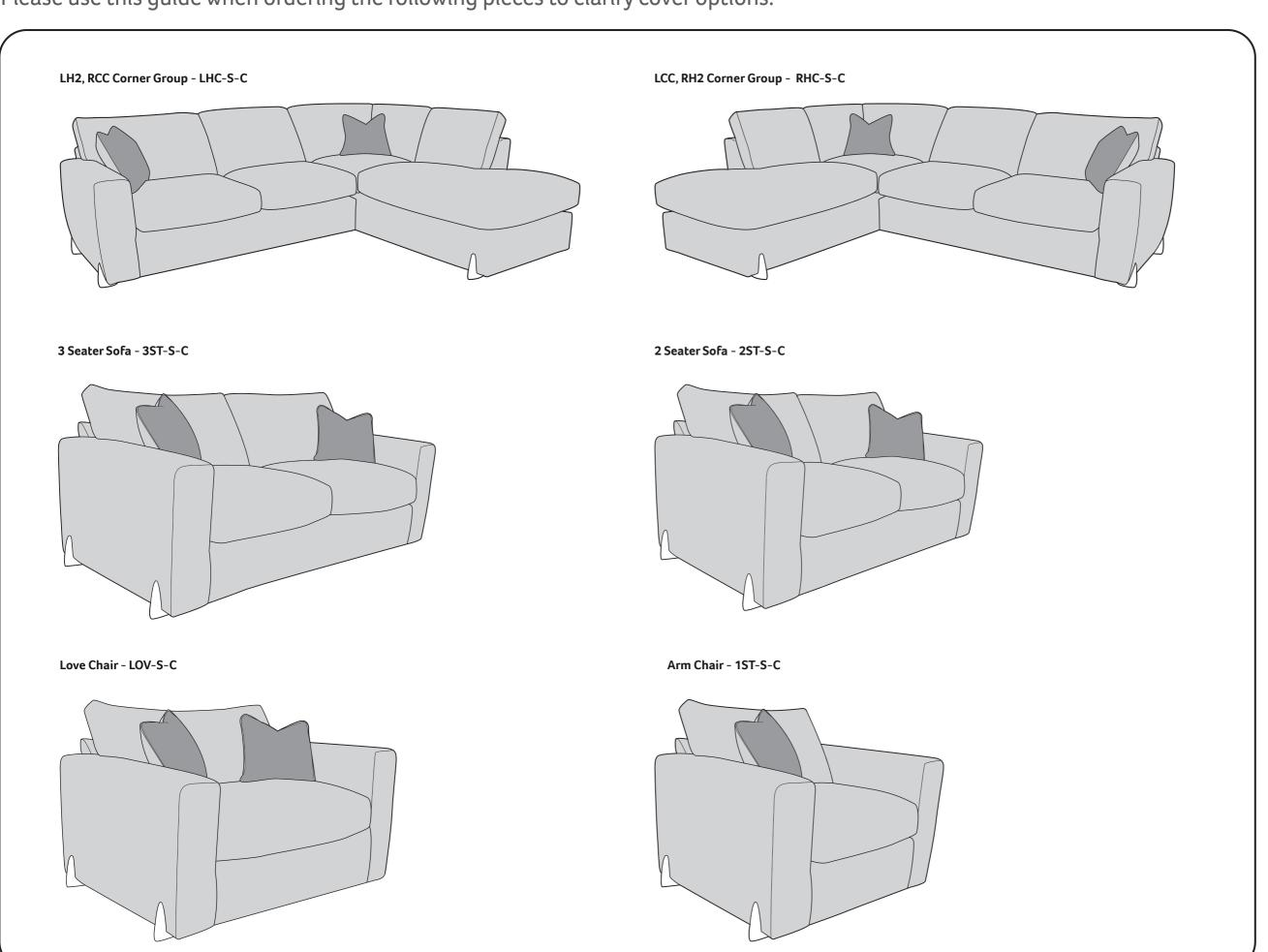
Abel Collection

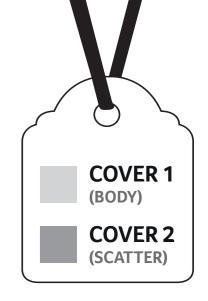
LH2, RFC corner group shown in Leo Wicker (Cover 1), Larry Latte (Cover 2), Angus Natural (Cover 3) and Carson Marble (Cover 4).



ABEL COVER GUIDE: STANDARD BACK

Please use this guide when ordering the following pieces to clarify cover options.





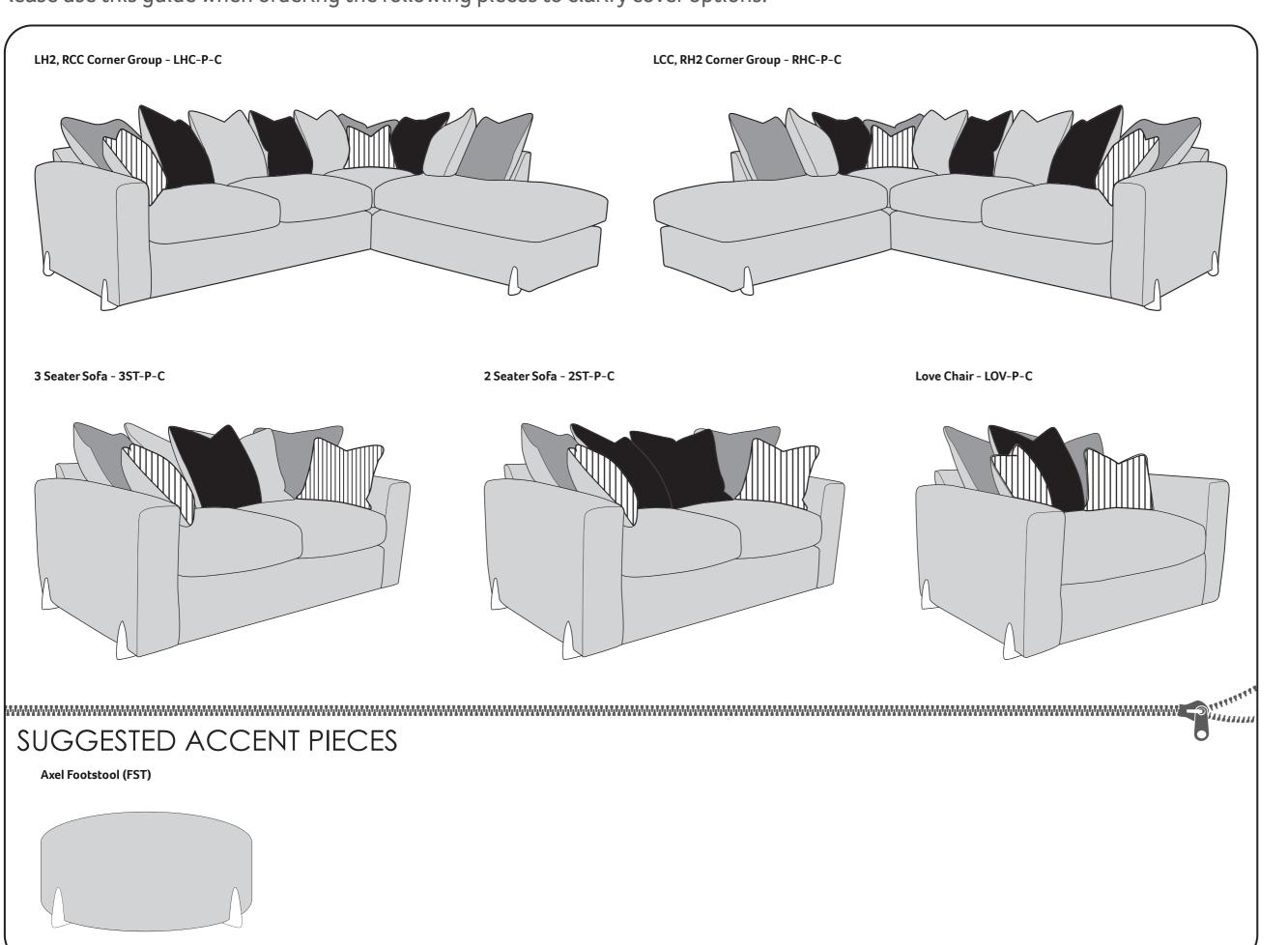


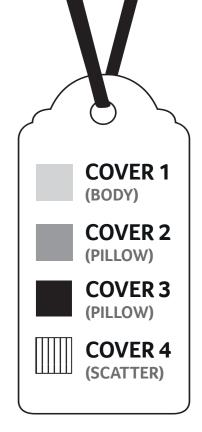


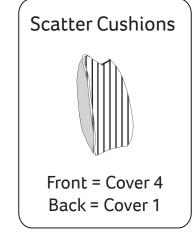


ABEL COVER GUIDE: PILLOW BACK

Please use this guide when ordering the following pieces to clarify cover options.











ABEL DIMENSIONS (CM)

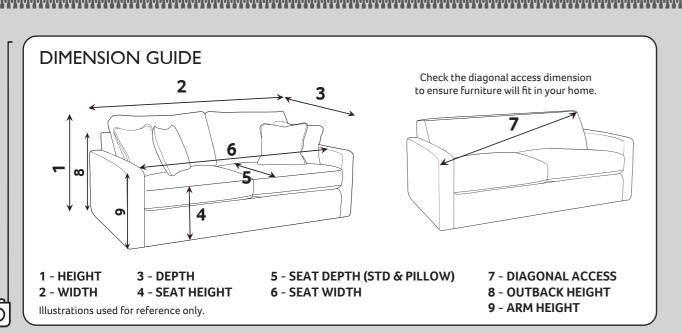
	HEIGHT	WIDTH	DEPTH	SEAT	SEAT DEPTH 5	SEAT	ACCESS	OUTBACK	ARM HEIGHT	WEIGHT (KG)	SCATTER CUSHIONS
AVAILABLE PIECES	1	2	3	HEIGHT 4	SEAT DEPTH 5	WIDTH 6	DIAGONAL 7	HEIGHT 8	9	WEIGHT (KG)	SCATTER CUSTIONS
CORNER GROUP: LH2, RCC or	93	284	217	54	N/A	N/A	N/A	72	66	123	2
LCC, RH2											
LH2/RH2 UNIT	93	187	97	54	56	163	205	72	66	57	1
LCC/RCC UNIT	93	217	97	54	56	N/A	232	72	N/A	66	1
3 SEATER SOFA (3ST)	93	205	97	54	56	157	219	72	66	67.5	2
2 SEATER SOFA (2ST)	93	180	97	54	56	129	197	72	66	62	2
LOVE CHAIR (LOV)	93	131	97	54	56	85	163	72	66	54	2
ARMCHAIR (1ST)	93	101	97	54	56	55	140	72	66	46.5	1
ACCENT PIECES											
AXEL FOOTSTOOL (FST)	37	107	107	N/A	N/A	N/A	N/A	N/A	N/A	23.5	N/A



- * Hardwood & composite board frame.
- * Dowelled, screwed, glued & stapled joinery.

- * Foamflex+ seat interior
- * Fibre filled standard backs for added comfort.
- * Sumptuous feather filled pillow backs.
- * Feather filled scatters included.

- * Serpentine seat springs & silent wire.
- * Elasticated back webbing.



foamflex+

Our expertly engineered foam seat interior gives you the comfort of fibre with the retention of foam.

CARE GUIDE

To improve the longevity of your hand-made furniture, we recommend rotating cushions (where applicable).

For further information on maintaining your furniture, please refer to the Care Guide located under the seat platform.

> **Brushed Steel Brushed Brass**

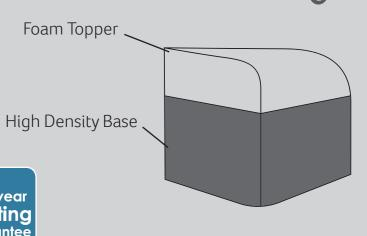






seating

guarantee



Mid Oak



FOOT OPTIONS:

